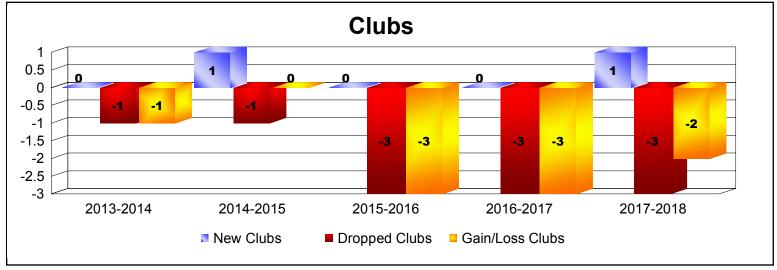
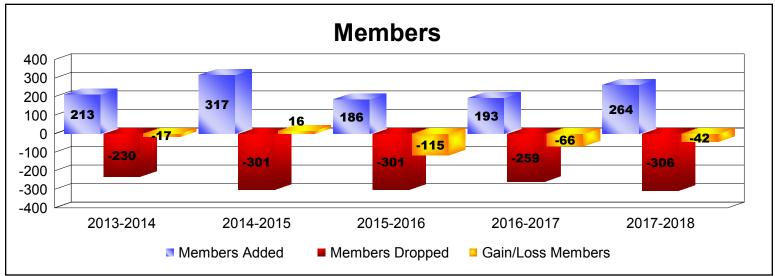
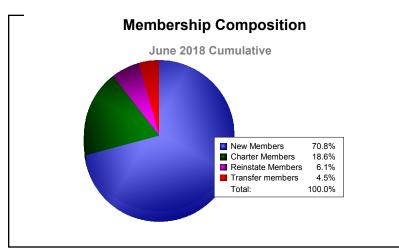
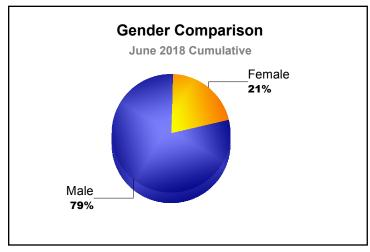
District 4 A1 As of June 2018 Cumulative

Year	New Clubs	Dropped Clubs	Gain/ Loss Clubs	New Members	Charter Members	Reinstate Members	Transfer Members	Total Member Added	Total Members Dropped	Gain/ Loss Members
2013-2014	0	-1	-1	181	9	13	10	213	-230	-17
2014-2015	1	-1	0	229	60	5	23	317	-301	16
2015-2016	0	-3	-3	148	4	16	18	186	-301	-115
2016-2017	0	-3	-3	154	2	20	17	193	-259	-66
2017-2018	1	-3	-2	187	49	16	12	264	-306	-42
Average	0	-2	-2	180	25	14	16	235	-279	-45









MBR0065 Page 1 of 1 8/27/2018 9:20:54AM